# OVERVIEW OF ESSENTIAL CHARTING ELEMENTS FOR UNM PEDIATRIC ED

# ALL CHARTING NEEDS TO BE FINISHED AT THE END OF YOUR SHIFT PRIOR TO LEAVING THE ED IF YOU HAVE ANY QUESTIONS, ASK FOR HELP!

Crafted by: Sara Skarbek MD Natasha James MD David Jolley MD

All of the following sections must be addressed for a note to be considered complete

#### **BASIC INFORMATION**

*Basic Information M <hide structure=""> <use free="" text=""></use></hide>		
* Provider Contact Time (repeat)	*Date & time=== / ED Attending M / ED Resident / ED NP/PA / MSE / Other	
History source	Patient / Caretaker / Significant other / Family+ / EMS / Police / Friend / Interpreter / Other M	
Arrival mode	Arrival mode / Private vehicle / Walking / Wheelchair / Ambulance-ground / Ambulance-air / Police / Amb-ALS / Amb-BLS / Other	
History limitation	None / Clinical condition M / Physical impairment / Cognitive impairment / Language barrier / Intubated / Sedated / Other M	
Additional info	Patient's physician(s)+ / Other	

#### Minimum:

- 1. Date & time you entered the room
- 2. ED Attending
- 3. Your name (ED Resident, ED NP/PA, or other)
- 4. History limitations (e.g. language barrier, age, etc.)

#### BEST charts include:

- "History Source" (who else was in the room be sure to include the interpreter!)
- "Arrival mode" (e.g. ambulance, walking, etc.)

Good charting habit: If any language other than English is documented on the chart, you should ask if they want an interpreter. If they say no, add "declined interpretation services" here.

Or if you are fluent and used any language other than English add that information here.

# **HISTORY OF PRESENT ILLNESS**

History of Present Illness <Hide Structure> <Use Free Text>

	Fever
Presents with	Fever / Chills / Other
Onset	Just PTA / === mins ago / === hours ago / === days ago / === weeks ago / Unknown / Other
Course/Duration	Constant / Improving / Resolved+ / Worsening / Episodes+ / Fluctuating intensity / Unknown / Other
Associated symptoms >>	None / Chest pain / Shortness of breath / Cough / Rhinorrhea / Ear ache / Sore throat / Nausea / Vomiting / Diarrhea / Abdominal pain / Headache / Rash / Decreased oral intake / Other
Temperature	=== deg C / === deg F / Subjective / Method of detection+ / Other
Risk factors >>	None / DM / Immunocompromised / Transplant hx / Recent surgery / Tick bite / Diatysis pt / HIV / Other
Prior episodes	None / Frequent / Occasional / Rare / Chronic / Multiple ED visits / Other
Therapy today >>	None / Acetaminophen / NSAID / OTC meds+ / Rx meds+ / Drs. office visit / EMS / Degree of relief+ / See nurses notes / Unknown / Other
Additional H x >>	None / Other Indiveling devices: none / pacemaker / AICD / VP shunt / spinal cord stimulator / pain pump / Other Indiveling lines: none / Foley / suprapubic catheter / PICC / port-o-cath / dialysis catheter / feeding tube / Other
Notes	Notes

#### Minimum:

- Please free text the HPI. (Click Use Free Text or type under Notes.)
- 2. Please also select 4 or more individual HPI elements.
- While redundant, coders frequently miss elements in a free text HPI, but clicking elements alone makes the HPI unreadable. Please do both!
- When the history is unobtainable, the reason why and any attempts to obtain it from a source other than the patient should be documented.

# **REVIEW OF SYSTEMS**

Reviewof Systems M <	Hide Structure> <use free="" text=""></use>
Constitutional >>	Negative / Fever / Chills / Sweats / Weakness / Fatigue / Decreased activity / Other
Skin >>	Negative / Jaundice / Rash / Pruritus / Abrasions / Breakdown / Burns / Dryness / Petechiae / Lesion / Other
Eye >>	Negative / Recent vision problems / Pain / Discharge / Icterus / Diplopia / Blurred vision / Blindness / Other M
ENMT >>	Negative / Ear pain / Sore throat / Nasal congestion / Sinus pain / Other M
Respiratory	Negative / SOB / Orthopnea / Cough / Hemoptysis / Sputum production+ / Stridor / Wheezing / Other
Cardiovascular	Negative / Chest pain / Palpitations / Tachy / Syncope / Diaphoresis / Peripheral edema / Other
Gastrointestinal >>	Negative / Abdominal pain / Nausea / Vomiting / Diarrhea / Constipation / Rectal bleeding / Rectal pain / Other Abdominal pain in aid / moderate / severe / diffuse / RUQ / LUQ / RLQ / LLQ / R flank / L flank / epigastric / periumbilical / suprapubic / pelvic / acute / chronic / sharp / colicky / dull / a chy / burning / cramping / pressure / pain / Other
Genitourinary >>	Negative / Dysuria / Hematuria / Vaginal bleeding / Vaginal discharge / Other
Musculoskeletal >>	Negative / Back pain / Muscle pain / Joint pain / Claudication / Other
Neurologic >>	Negative / Headache / Dizziness / Altered LOC / Numbness / Tingling / Weakness / Other
Psychiatric >>	Negative / Anxiety / Depression / Sleeping problems / Substance abuse / Other
Endocrine >>	Negative / Polyuria / Polydipsia / Polyphagia / Hyperglycemia / Hypoglycemia / Other
Heme/Lymph	Negative / Bleeding tendency / Bruising tendency / Petechiae / Gum bleeding / Swollen nodes / Other
Allergy/Immunologic >>	Negative / Seasonal allergies / Food allergies / Recurrent infections / Impaired immunity / Other
Additional ROS info	All systems otherwise negative / ROS reviewed as documented in chart / Unable to obtain due to+ / Other

#### Minimum:

- Click on pertinent elements for a review of systems or free text in "other" fields as appropriate.
- .. Click "All systems otherwise negative".

#### BEST charts:

- Level 4 charting needs 2-9 systems
- Level 5 charting needs 10 or more (asking "anything else" counts!)
- You may also use the macro by clicking on the blue M by Review of Systems.

Good charting habit: "Unable to obtain" is only appropriate during a resuscitation.

If the child cannot talk, get the ROS from the parents.

# **HEALTH STATUS**

Health Status M <hide structure=""> <use freetext=""></use></hide>		
Allergies >>	Include allergy profile / NKA / Unable to obtain / Other	
Medications	Launch Meds List / None / Unable to obtain / Per nurse's notes / Other M	
Immunizations >>	UTD / Include Immunizations / Tetanus UTD / Unable to obtain / Per nurse's notes / Other M	
LMP	Per nurse's notes / Menopausal / Hysterectomy / Unknown / Other  LMP: date== / ===day(s) ago / ===week(s) ago / ===months(s) ago / reg / irreg / Other	
Pregnancy history	Never pregnant / Currently pregnant / ===weeks / G=== / P=== / Full term=== / Pre-term=== / SAB=== / EAB=== / Other	

#### Minimum:

- 1. Allergies (NKDA works)
- Medication list (you can also use "Launch Meds List" but ask the family for medication changes in complex patients)
- Immunizations

#### BEST charts:

 Beware that this paragraph is usually collapsed because Cerner auto-imports this data. Click on "Show Structure" (where "Hide Structure" is above) to expand this area to clean up the imported data.

# PAST MEDICAL/FAMILY/SOCIAL HISTORY

Past Medical/ Family/ Social History M <hide structure=""> <use free="" text=""></use></hide>		
Medical history M >>	Neg / Unable to obtain / Other M  Wight Nr / CHF / DUT / a-fib / paced rhythm / hyperlipidemia / Other Respi asthma / pneumonia / emphysema / bronchits / PE / Other Endid DM (Type 1 / Type 2) / DKA / hypothryroid / hyperthyroid / Other Gil GERD / PUD / gastrits / IBS / pancreatitis / hepatitis / billiary disease / SBO / Crohn's / hemorrhoids / Other Gil GERD / Type one-phritis / renal stone / ovarian cyst / ectopic pregnancy / chronic renal insufficiency / STD / PID / Other Neuro: CVA / TIA / migraine / headache / CP / head injury / seizure+ / peripheral neuropathy / Other Paych: depression / anxiety / alcohol abuse / substance abuse / bipolar / schizophrenia / ADHD / PTSD / Other Cancer; colon / lung / breast / leukemia / lymphoma / CNS / bone / ovarian / cervical / skin / Other Musculose/edit Bock pain - / neck pain - / neck pain - / esert forchronic pain / RD / Other	
Medical history >>	Neg / Include medical history / Reviewed in chart / Unable to obtain / Other	
Surgical history >>	Neg / Unable to obtain / Appe / Chole / Hyst / BTL / Tonsillectomy / Herniorrhaphy / D&C / Ortho=== / Arthroscopy / C-section / Other M	
Surgical history >>	Neg / Include surgical history / Reviewed in chart / Unable to obtain / Other	
Family history M >>	Non-contributory / Family history powerform / Unable to obtain / HTN / DM / Other M	
Social history >>	Reviewed in chart / Unable to obtain / Secondary smoke exposure / Other M ETOH: none / occasional / regularly / drinks==servings daily / drinks==servings weekly / abuse hx. / Other Tobaccii, none / tobaccc use / occasionally / regularly / ==-pd / ==-cigs per day / for==-years / Quit==-years / Other Drugs: none / drug use-status / amphetamines / drug type / cocaine / heroin / marijuana / methamphetamines / Other Occupation; employed / unemployed / surbent / Other Familysaccial situation; married / unmarried / widowed / intact family / lives with parent(s) / lives with relative(s) / group home resident / lives alone / homeless / assisted living resident / school / foster care resident / abuse concerns / neglect concerns / Other M Forego Travell, None / Date / Region/country=== / Other Notes; Notes	
Social history >>	Negative / Social Hx (ST) / Include smart template / Reviewed in chart / Unable to obtain / Other	
Problem list	Include problem list / Pernurse's notes / Other	
Additional Past History	Other	

#### Minimum:

- 1. Medical History (e.g. "no hospitalizations")
- 2. Surgical History (e.g. "no surgeries," or "appendectomy")
- 3. Family History (e.g. "non-contributory or no asthma")
- 4. Social History (e.g. "lives in Cuba, NM")

#### BEST charts:

- Beware that this paragraph is usually collapsed. Be sure to click on "Show Structure" (where "Hide Structure" is above) to expand this area to clean up the imported data.
- You may also use the macro by clicking on the blue M by Past Medical/Family/Social History.

# **PHYSICAL EXAM**

Physical Examination M <hide structure=""> <use free="" text=""></use></hide>		
Vital signs ⊳>	Time === / Include VS from flowsheet / Per nurse's notes / Ht/wt from flowsheet / Document VS+  OZ sat: ===% / include O2 sat from flowsheet / Other	
General >>	Alert / No acute distress / Mild distress / Moderate distress / Severe distress / Anxious / III-appearing / Other M	
Skin >>	Warm / Dry / Pink / Intact / Moist / No pallor / No rash / Normal for ethnicity / Cyanotic / Cool / Pale / Other	
Head >>	Normocephalic / Atraumatic / Other	
Eye >>	PERRL / EOMI / Normal conjunctiva / Vision unchanged / Other M	
ENMT >>	TM's clear / Oral mucosa moist / No pharyngeal erythema or exudate / Other M	
Neck >>	Supple / Trachea midline / No tenderness / No carotid bruit / Other M	
Cardiovascular M >>	Regular rate, rhythm / No murmur / Normal peripheral perfusion / No edema / Other M	
Respiratory M >>	Lungs CTA / Non-labored respirations / BS equal / Symmetrical expansion / Other M	
Chest wall >>	No tenderness / No deformity / Other	
Gastrointestinal M >>	Soft / Nontender / Non distended / Normal BS / No organomegaly / Guaiac negative - QC OK / Other	
Genitourinary >>	Notenderness / Nodischarge / Normal external genitalia / No lesions / Other	
Back >>	Nontender / Normal ROM / Normal alignment / No step-offs / Other	
Musculoskeletal >>	Normal ROM / Normal strength / No tenderness / No swelling / No deformity / Other	
Neurological M >>	A/O x 4 / No focal neuro deficits / CN II-XII intact / Normal sensory / Normal motor / Normal speech / Normal coordination / Other M	
Lymphatics >>	No lymphadenopathy / Other M	
Psychiatric >>	Cooperative / Appropriate mood & a ffect / Normal judgment / Non-suicidal / Other	
Drawings	Full Body+ / Head+ / Eye+ / Upper body+ / RUE+ / LUE+ / Perineum+ / RLE+ / LLE+ / Notes	
Additional PE Info	Other / Draw-image	

#### Minimum:

- "Include VS from flowsheet" and import the triage vital signs.
- "Include O2 sat from flowsheet" and import the triage oxygen saturation.
- At least 1 element for each organ system. (You must have 8 organ systems, which are Gen, Eyes, ENT, CV, Resp, GI, GU, MSK, Skin, Neuro, Psych, and Lymph).

#### BEST charts:

- NEVER use vital signs "Per nurses notes."
- You may also use the macro by clicking on the blue M by Physical Examination.
- This also means you need to perform at least 8 physical exam maneuvers!

# MEDICAL DECISION MAKING

Good charting habit: This small section is the "meat" of the note! Put time and thought into it!

Medical Decision Making	<hide structure=""> <use free="" text=""></use></hide>
Fever Diff Dx >>	Fever / Viral syndrome / Pneumonia / Bronchitis / OM / URI / Sinusitis / UTI / Pyelo / Pharyngitis / Gastroenteritis / Sepsis / Bacteremia / Influenza / Cellulitis / Meningitis / Tick-born illness / HIV / Other
Rationale	Notes
Documents reviewed >>	None available / Chief complaint from nursing notes / EMS / Long term care / Prior ED / Prior records / Launch Documents / Other
Orders	Launch Order Profile / Add Powerplans / Other
Results review	Lab results / All Results / Other Interpretation: Labs unremarkable / Normal results / Consistent with previous results / Abnormal results === / Other
CXR (repeat) M >>	Time reported=== / No acute disease process / EP interp / Include Rad interp(flowsheet) / Describe
Radiology results (repeat)	INTIME reported === / X-ray / CT / US / MRI / ECHO / Body location === / With contrast / Without contrast / Discussed with radiologist / Reviewed radiology report / No acute disease process / No change from previous / EP interp:== / Interpretation === / Launch Rad interp (flowsheet) / Other
Notes	Notes / Draw-image

#### Minimum:

- 1. Differential diagnosis: Click on appropriate elements, adding those not listed under "other"
- 2. Rationale: Free text the reason for your plan. What are you thinking? Why are you testing or not testing? What differential diagnoses are ruled out based on the history and exam alone? Why is the patient safe for discharge?
- 3. Documents reviewed: If you spoke with EMS, looked at nursing notes, or had records from another ED, document it here. You must include the date of the notes you reviewed, the source, and a summary of your findings.
- 4. Orders: Use "Launch Order Profile" and include the orders entered by you or other ED providers. Caution: Only include orders by the ED team if the patient has been admitted. You may have to re-launch this at discharge or admission to include all IV medications given! Make sure the medications say completed.
- 5. Results review: Click "Lab results" to import any labs performed. See below on where to interpret them.
- 6. Insert radiology studies. Click on "Other" in the Radiology results sentence and type "=edradlast2days" in the pop-up box. You will have to clean it up a bit but this is a lot easier than copying/pasting. See below on where to interpret them.
- 7. **EKG**: Include EKG findings if obtained. You may also use the macro by clicking on the blue M.

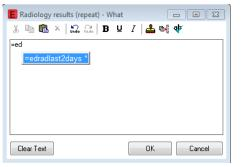
After importing labs, interpret them. You should interpret abnormal labs under "Abnormal results".

Interpretation: Labs unremarkable / Normal results / Consistent with previous results / Abnormal results === / Other

#### Good charting habit:

Look at and interpret all radiologic studies obtained. Include BOTH your interpretation AND the radiology read!

# Radiology read here (under Other)



# Your read here (under EP interp) OR using the macro next to the study (e.g. CXR)

CXR (repeat) M >> Time reported=== / No ac

Pelvis x-ray (repeat) M >> WNL / Normal alignment

Hip x-ray (repeat) M >> Time reported=== / Normal

Radiology results (repeat) MTime reported === / X-ray
/ EP interp:=== / Interpret

You only need to put the interpretation for one study if there are multiple studies resulted.

#### **IMPRESSION**

Impression and Plan < Hide Structure > < Use Free Text> Fever Impression Diagnosis Diagnosis code search Diagnosis code search / Other Calls-Consults Emergency provider Physician-Search / Launch FD Consults consulted and discussed Burn and Trauma: time === / recommendations as follows:=== this patient's care with Cardiology: time=== / recommendations as follows:=== ENT: time=== / recommendations as follows:=== Family Medicine: time=== / recommendations as follows:=== Internal Medicine: time=== / recommendations as follows:=== Neurology: time=== / recommendations as follows:=== Neurosurgery: time=== / recommendations as follows:=== Obstetrics and Gynecology: time=== / recommendations as follows:=== Ophthalmology: time=== / recommendations as follows:=== Orthopedics: time=== / recommendations as follows:=== Pediatrics: time=== / recommendations as follows:=== Psychiatry: time=== / recommendations as follows:=== Surgery: time=== / recommendations as follows:=== Other: time=== / recommendations as follows:===

#### Minimum:

- For diagnosis, click "Other." Free-text your suspected diagnosis. If you don't know what to put, ask the attending!
- Any consults you spoke with. Include the time and the general discussion you had with them.

#### BEST charts:

• The name of the specialist you spoke with and their position (e.g. resident or fellow).

# **DISCHARGE PLAN**

	* Discharge plan
Condition M	Unchanged / Improved / Stable / Guarded / Unstable / Critical / Expired / Other
*Disposition M >>	Disposition Type / Patient requested discharge prior to medical stabilization / Time=== / AMA / LWBS / Eloped / Expired / ME notified / Referral to=== / Other  "Medical Screening Exam Determination (repeat) "Time=== / emergent medical condition exists / emergent medical condition stabilized / medical screening exam determination ongoing / emergent medical condition oses not exist  Discharge (emergent medical condition oses not exist) time === / home / rehab / police / foster care / Other  Admit time === / Indr / Obs / InptTele / Obs Tele / ICU / CCU / Surgery / Physician-Search / Other  Transfer; time === / Facility name;=== / Accepted by:=== / Room #=== / ICU / Other  Placare transitioned to: time === / Physician-Search / Other  Placare transitioned to: time === / Physician-Search / Other  Placare transitioned to: time === / Physician-Search / Other  Dispositioned by: time === / Physician-Search / Other  Supervision provided by Mile Physician-Search / V time=== / Other
Prescriptions	Prescription Writer / Rx provided / Other
Pt. education	Pt. education / Other M
Limitations	Limited activity / Limited work / No work / No school / No sports / No heavy lifting / No sexual intercourse / === days / Other
Follow up M	Launch Follow-up / Launch ED appointments and referrals / Return to ED / Primary Care Physician / Physician-Search / Other  in === hours / === day(s) / === week(s) / as needed / Other
Counseled M	Patient / Family / Friend / Regarding dx / Regarding diagnostic results / Regarding tx plan / Regarding Rx / Patient understood / Other M
Pregnancy prophylaxis	Discussed / Declined / Accepted / Other
Notes	Notes

#### Minimum:

- Include the time of discharge/admission. Include a disposition (e.g. "home" if discharging home, "Inpt" if admitted to pediatrics, "Surgery" if admitted to surgery, or "Obs" if admitted to the observation unit).
- Use "Prescription Writer" for any prescriptions, or free text the script you wrote. "Rx provided" is not sufficient.
- 3. Use "Pt. education" (see tips on next page).
- Include "Follow-up" (e.g. "see PCP in 2-3 days"). At a minimum include f/u with PCP in 1 week as needed.

#### BEST charts include:

- Add "Condition"
- Include a "Reason for delay" under Disposition if indicated
- Include "Dispositioned by" and put your name here AND include "Supervision provided by" and put your attending's name here.
- If you sign the patient out, use "Pt care transitioned to" instead and put the resident's name who is taking over.

# ADDITIONAL HELPFUL CERNER CHARTING TIPS!

Be sure to use the Powernote, instead of the Urgent Care template to capture all of the elements needed for charting!

Words to Avoid	Alternatives
<b>LETHARGIC</b> (unless you are planning on an LP)	Somnolent, decreased activity, sleepy, drowsy
IRRITABLE	Fussy, crying
OBSERVE	Monitor (suggests action)

# REEXAMINATION

Reexamination/ Reevaluation <H ide Structure> <Use Free Text>

Notes: Notes / Draw-image

Reexam/Reeval (rpt) M >> Time: ===

Vital signs: results included from flowsheet / include 02 sat from flowsheet / abnormal VS addressed / Other

Course; unchanged / improving / worsening / progressing as expected / well controlled / resolved / Other

Pain status: unchanged / increased / decreased / resolved / ===/10 / Other

Assessment: Describe
Interventions: PowerOrders / Other

Anytime you go back into a patient room or waited for a condition change, you can insert the time you rechecked the patient and your assessment. This is great for "Patient tolerated liquids by mouth" for kids who come in with vomiting or for documenting new vital signs. This also is a great spot to add your exam after taking over care after sign-out.

# **REEXAMINATION: Repeat**

# REEXAMINATION: Move-up or Move-down





If you reexamine the patient more than once, you can repeat this field. Just right click on "Reexam/Reeval (rpt)" and the above drop-down box appears. Click on "Repeat" and a second box will appear below the first.

If someone else put in a re-examination before you could chart yours or if you need to reorder the reexaminations you can use the same drop-down box to move your Reexamination up or down using "Move up" or "Move down" to reorder them.

# **PROCEDURES**



Right click on "Procedures" and use "Insert sentence..." to locate templates for common procedures (e.g. laceration repair, procedural sedation, etc.). If there is no template free-text it in the provided box.

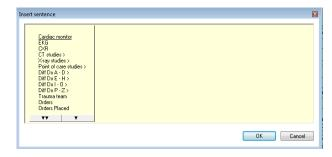
- Be sure to include the name of the person performing the procedure!
- Remember that procedures done by nursing and techs count such as cerumen removal and splint applications.
- Be sure to include a reexamination note after all procedures.

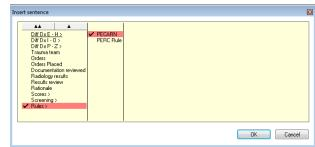
# **RULES**



Right click on "Medical Decision Making" and click on "Insert sentence..." to add a decision rule. We really only have one for closed head injury, but look for more in the future!

The next box will appear. Click the double down arrow or scroll to the bottom to find "Rules." Click on "Rules" and then on "PECARN." This will insert the row below where you can easily insert prewritten explanations.





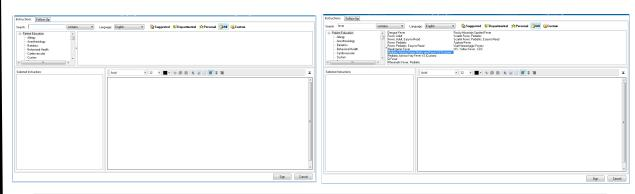
 Medical Decision Making
 Hide Structure
 <Use Free Text>

 Rules

 PECARN
 Greater than or Equal to 2 yo; High Risk (CT) / Intermediate Risk (Observe) / Intermediate Risk (CT) / Low Risk (Observe)

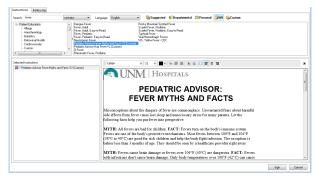
# PATIENT EDUCATION

IF THE PATIENT WAS SEDATED: THIS SECTION MUST INCLUDE PROCEDURAL SEDATION DISCHARGE INSTRUCTIONS



In the DISCHARGE PLAN section fill out home care instructions (under "patient education") for all discharged patients. The quality is variable but your attendings or fellows can show you where to find good ones. Use the search box to find appropriate home care instructions (be sure the ALL button is selected). The above search is for "fever." Double click on the desired form.

Good charting habit: You can include a map and phone number to outpatient clinics by entering the clinic name (or "custom") in the search box.



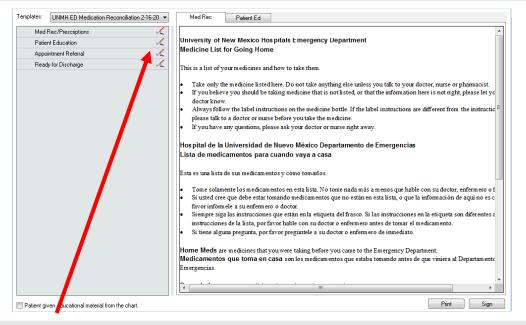


This will drop the instructions into the field on the left. You can modify anything in the instructions. An example is: "Dave was seen for X. He has Y. Please do [insert instructions for treatment]. Please see his regular doctor in [insert a time]. If he has [conditions to return] or if you have any other concerns please see a doctor or return to the emergency department."

# PATIENT DISCHARGE



To make this step easy it is best to complete the Impression and Discharge Plan in the note before this step. When the patient is ready to go home, click on "Depart" for the following screen.



Click on the pencil icons next to the four items listed on the left: "Med Rec/Prescriptions," "Patient Education," "Appointment Referral," and "Ready for Discharge." If you have finished the Impression and Discharge Plan in the note, the Patient Education box will already be done!

The pencil icon next to Med Rec/Prescriptions is to complete a medication reconciliation (do this for all discharges) The pencil icon next to Patient Education is to complete home care instructions (see prior tip)

The pencil icon next to Appointment Referral is recommended for referrals (see next tip)

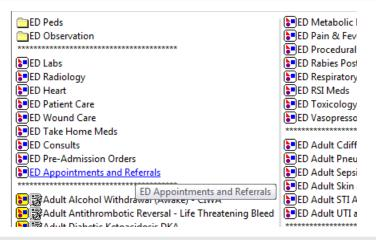
#### Be sure to include an updated patient phone number on the referral page!

The pencil icon next to Ready for Discharge puts the discharge order in.

Click the box "Patient given education material from the chart" on the left, Print, and then Sign. Attach the printed home care instructions to the physical chart. Ask where to put the chart to communicate with nursing that the patient is ready to go!

# PATIENT REFERRAL

Clicking on the pencil icon for Appointment Referral will bring up the Power Orders Menu. Click on ED Appointments and Referrals to bring up this careset.



Scroll to the bottom to find the Pediatric Specialty Care (not shown below). Select the appropriate clinic and fill out the consult form. This signals to the clinic that they need to call the family for an appointment. To make sure the patient is not lost to follow-up do BOTH of the following:

- Be sure to include an updated patient/family phone number on the clinic referral page!
- 2. Be sure to give the family the clinic information (see Patient Education earlier tip)

	PT - OT - Wound Care - DM	
	ED F/U - PT + OT Rehab Svcs Consult Request	
	ED F/U - Wound Care-Abscess Rehab Svcs Consult Request	
	ED F/U - Diabetes Care Clinic Consult Request	
	ED F/U - Diabetes Ed and Training Request	
	Adult Specialty Care	
	ED F/U - Allergy Consult Request (Adult)	
	ED F/U - Bariatric Surgery Consult Request (Adult)	
	ED F/U - Cancer Center Consult Request (Adult)	
	FD F/LL - Cardiology Consult Request (Adult)	

The AdHoc button can also be used for patient referral but is not preferred as there are fewer options.

